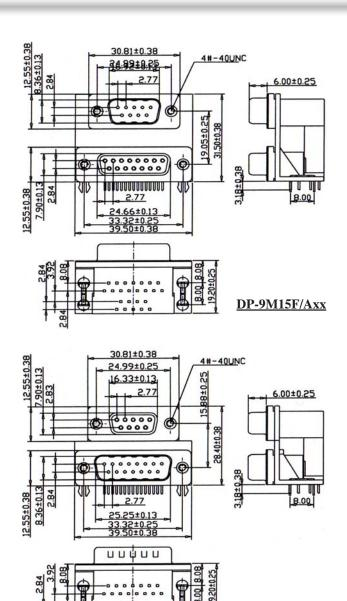
## **DUAL PORT DB9/DB15 CONNECTOR RIGHT ANGLE TYPE (FOOTPRINT= 8.08MM)**



### **SPECIFICATIONS**

Current Rating: 3.0 Amperes
Contact Resistance: 25mΩ Max.

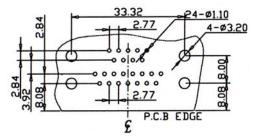
**Insulation Resistance:**  $1000M\Omega$  Min. at 500V **Dielectric Voltage:** 1000V at 1 Minute **Operating Temperature:**  $-55^{\circ}$ c to  $+105^{\circ}$ c

### **MATERIALS**

Insulator: PBT, UL94V-0 Rated

Contact: Brass
Shell: Brass, Steel

Contact Plating: Gold Over Nickel Plated Shell Plating: Tin Over Copper Plated \*RoHS & REACH compliant.



**Recommended P.C.Board Layout** 

### **ORDERING INFORMATION:**

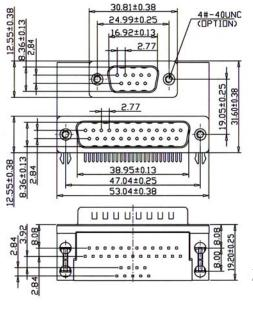
P/N D P - 9  $\frac{x}{1}$  1 5  $\frac{x}{2}$  /  $\frac{x}{3}$   $\frac{x}{4}$ 

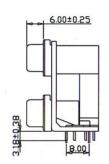
- 1. TOP CONNECTOR TYPE:
  - "F" FEMALE
  - "M" MALE
- 2. BOTTOM CONNECTOR TYPE:
  - "F" FEMALE
  - "M" MALE
- 3. SPACING BETWEEN PORTS:
  - "A" 19.05MM(0.750")
  - "C" 15.88MM(0.625")

- 4. FLANGE MOUNTING OPTION:
  - "N " #4-40UNC THREADED HOLES WITHOUT HEX SCREW BOLTS
  - "NH" #4-40UNC THREADED HOLES WITH BULK-PACKED (LOOSE)
    - #4-40UNC HEX SCREW BOLTS
  - "NJ" #4-40UNC THREADED HOLES WITH INSTALLED (ASSEMBLED) #4-40UNC HEX SCREW BOLTS

DP-9F15M/Cxx

# DUAL PORT DB9/DB25 CONNECTOR RIGHT ANGLE TYPE (FOOTPRINT= 8.08MM)

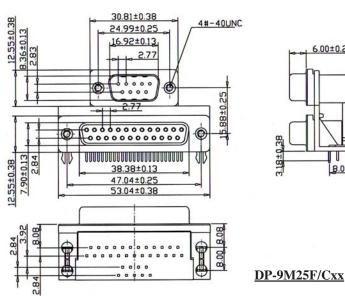




DP-9M25M/Axx

6.00±0.25

UU



### **SPECIFICATIONS**

**Current Rating: 3.0 Amperes** Contact Resistance:  $25m\Omega$  Max.

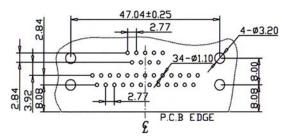
Insulation Resistance:  $1000M\Omega$  Min. at 500V**Dielectric Voltage:** 1000V at 1 Minute **Operating Temperature:** -55°c to +105°c

### **MATERIALS**

Insulator: PBT, UL94V-0 Rated

Contact: Brass Shell: Brass. Steel

Contact Plating: Gold Over Nickel Plated Shell Plating: Tin Over Copper Plated \*RoHS & REACH compliant.



**Recommended P.C.Board Layout** 

## **ORDERING INFORMATION:**

P/N D P - 9  $\frac{x}{1}$  2 5  $\frac{x}{2}$  /  $\frac{x}{3}$   $\frac{x}{4}$ 

- 1. TOP CONNECTOR TYPE:
  - "F" FEMALE
  - "M" MALE
- 2. BOTTOM CONNECTOR TYPE:
  - "F" FEMALE
  - "M" MALE
- 3. SPACING BETWEEN PORTS:
  - "A" 19.05MM(0.750")
  - "C" 15.88MM(0.625")

- 4. FLANGE MOUNTING OPTION:
  - "N "#4-40UNC THREADED HOLES WITHOUT HEX SCREW BOLTS
  - "NH" #4-40UNC THREADED HOLES WITH BULK-PACKED (LOOSE) #4-40UNC HEX SCREW BOLTS
  - "NJ" #4-40UNC THREADED HOLES WITH INSTALLED (ASSEMBLED) #4-40UNC HEX SCREW BOLTS